For laying setts on courtyards, terraces, pathways and garage drives

and the



# FOR COMBINING PAVING AND NATURE

For laying setts on courtyards, terraces, pathways and garage drives



**Grass cross spacer** 70 x 30 x 55 mm (LxWxH)

4022514**175117** Pack of 250



Grass T-shape spacer

70 x 30 x 55 mm (LxWxH) 4022514**175223** Pack of 250

Grass cross spacers and T-shape spacers can be used for laying setts with grass, silica sand or fine stone chipping joints (chippings not bigger than 4 mm) in a customary crushed stone bed in stack bond or running bond pattern.

!

**NOTE:** When being used on courtyard areas or garage drives subsequently to be driven on by cars, the grass cross spacers must additionally be stabilised using water-permeable single grain mortar (at least 10 mm deep), e.g. from Schomburg or PCI Pavifix. The company carrying out the work must check whether the sub-surface and the structure of the paving are suitable for vehicular use.

After the setts are laid, the area should be compacted before the joints are filled in, as otherwise the cross spacers will get pushed back up and become visible.

### **Advantages**

- Permanent green spaces
- Let water through very well
- As the joints are open, rainwater is diverted off into the earth
- Reduces ground sealing

#### Made of recycled material

- Environmentally compatible
- Resistant to weathering
- Even pattern of joints

### Material:

Polypropylene (PP), recycled, reprocessed and environmentally compatible Gross density: 0.895 - 0.92 g/cm<sup>3</sup> Resistant to deformation from -10 to +110°C Minimal water absorption

### **Dimensions:**

#### Grass cross spacer

(Length x width x height in mm) 70 x 30 x 55 mm (prod. no. 4022514**175117**)

#### Grass T-shape spacer

(Length x width x height in mm) 70 x 30 x 55 mm (prod. no. 4022514**175223**)

### What you need:



Laying in the stack bond pattern



Laying in the running bond pattern

Sett format (cm)	Cross spacers per m <sup>2</sup>	T-shape spacers per m <sup>2</sup>
10 x 10	59	118
9 x 12	55	110
8 x 16	48	96
12 x 12	44	88
12 x 16	35	70
14 x 14	35	70
10 x 20	33	67
12 x 18	31	63
16 x 16	28	55
14 x 21	25	49
16 x 24	20	39
20 x 20	19	38
18 x 24	18	35
15 x 30	17	34
24 x 32	11	21
30 x 30	9	18

Please note the laying information on page 8 All quantity details provided without warranty.

### STABILITY AND BALANCE

When laying setts in courtyards, on terraces, pathways and garage drives, the grass cross spacers enable you to create and configure joints of grass, silica sand or fine crushed stone.

The rules and regulations applicable to balconies, terraces and green roofs are the roofing trade rules for waterproof coverings (utilised roofs) and especially the flat roof guidelines and DIN 18195 (waterproofing of buildings) parts 5 and 9, relating to people being present on them.

All notes of guidance listed here are based on the guidelines already mentioned in the first paragraph.

- Another guideline that should be applied and observed is ATV DIN18318/2006 (roadway construction work – sett and slab surfaces).
- As paved surfaces with open joints have to be laid on a very stable surface, the only material permitted by DIN EN 1991-1 (formerly DIN 1055/3: load bearing in building construction - balconies and terraces) to be chosen as thermal insulation is an appropriate insulating material with a very high load-bearing capacity (XPS), as this material has to absorb the downward loads that would otherwise be absorbed by the concrete slab.
- Roof waterproofing seals overlaid with slabs made of non-flammable materials fulfil the specifications for 'hard roofing' required by the guidelines.
- When laying concrete/ceramic slabs in a grit bed on flat roofs, you must adequately protect the roof surface seal (bitumen or plastic; already in place or yet to be created) against physical damage by using a protective layer compliant with flat roof guidelines. See next section.
- The options to be used as protective layers include:
  - Plastic membrane, at least 300 g/m<sup>2</sup>
  - Sheets of semi-rigid PVC, at least 1.0 mm thick
  - Sheets of PVC-P, at least 1.2 mm thick
  - Building protection mats made of rubber granules, at least 6.0 mm thick
  - Building protection mats made of plastic granules, at least 4.0 mm thick
  - Drainage mats or slabs
- Being protective layers against root penetration, their protection against the latter must be proven by the FLL testing method. All other aspects are to be taken from the flat roof guidelines.
- The edging and connecting areas of paved coverings are to be configured in such a way that any physical damage to the waterproof seal is permanently prevented and that they are so stable that the paving is held firmly in place all around and in combination with the cross spacers to be used cannot shift upon utilisation of the surface areas.
- To protect from splashes and overflows, the height of the junctions with any rising structural elements must be at least 15 cm above the top edge of the covering (paving/green roof). The junctions must be secured against slipping and against water running down behind them. They must also be protected against physical damage (e.g. with flashing).

- Junctions with doors should also be raised up to 15 cm and be treated in the same way as junctions with rising structural elements. The junction height can be reduced to a maximum of 5 cm if it is assured that in the area around the door water is able to run away freely at all times and the issue of splashing water is thus minimised. This is the case, for example, when fitted in the immediate area of the door there is a grate-covered trough-shaped drain connected directly to the drainage system.
- Wheelchair-accessible crossovers require special solutions in relation to waterproof seals. These must be agreed between planners, door manufacturers and the manual trades carrying out the work. For further notes of guidance please refer to the rules on sealing used surfaces.
- The height of the waterproof seal on roof-edge junctions just as parapets must be at least 10 cm above the top edge of the covering (paving / green roof).
- Roof-edge junctions around gutters (in the area of the eaves) are to be configured such that there is a rigid, firm edge that can be used for the paving to butt up against, but not in such a way that surface drainage off the waterproof seal is prevented.
- In the case of balconies, terraces and green roofs, removable grilles (available as drainage system components from many manufacturers) must be fitted over roof drains, emergency drains and emergency overflows.
- Appropriate care and maintenance is required to preserve roof seals. For details, refer to the industry rules for such seals.
- In the case of balconies and terraces exposed to the weather, the paved coverings must be divided into small sections in order to avoid any formation of cracks caused by thermally-induced changes in length. However, this does not work forever. Once such cracks have occurred, moisture penetrates into the joints, the covering rises due to freezing and thus gets destroyed.
- In order to avoid such damage, paved coverings on balconies, terraces and green roofs should be laid with open joints of different widths, preferably 3 to 6 mm, thus ensuring that surface water gets fed under the paving through the open joints. Any fine dust that has accrued thus also gets carried away with the water and a clean surface results.
- Paved coverings on balconies and terraces reduce the thermal strain on the seal caused by sunshine, rain or snow.

### Conclusion

- What is created is paving with open joints that is dry, clean and thus safe and pleasant to walk on.
- The seal can be made using bitumen or plastic sheeting.
- No frost damage occurs, nor does any efflorescence appear on the paving, as there are no mortar joints to release any cement or calcium carbonate.
- The joints do not clog up, allowing the fine dust to be rinsed away along with the rainwater.

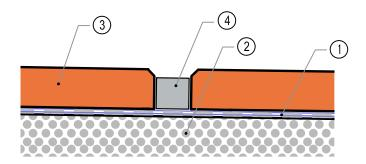
### LAYING SLABS BY PLAN

### 1. Checks of the on-site circumstances

- Condition of the existing roof membranes set / waterproof seal.
- Appropriate suitability of the thermal insulation fitted / to be fitted
- Loading of the bottom concrete sections by the roof membranes potentially checked and approved by a structural engineer
- Quality of work done by any prior contractor
- When laying paved coverings in a bed of grit on balconies or terraces it is ESSENTIAL that you ensure that a form of thermal insulation is used that can withstand considerable pressure. The thermal insulation panels appropriate for this use, such as XPS or cellular glass are listed in a table on page 10.
- When laying terraces and similar areas at ground level it is not imperative that thermal insulation is fitted. It is dependent on what they are to be used for and the structure underneath (e.g. a basement).

Pursuant to VOB part B, Art. 4, point 3, any mistakes made by the prior contractor that can be detected by visual inspection or can be verifiably proven and that may impair the execution and function of subsequent work must be complained about in writing before you start your own work.

2. Step-by-step laying of the components on the finished waterproof roof seal made of bitumen or of plastic sealing sheets (as specified by the manufacturer)



1	A protective layer
2	The grit bed
3	The paving
4	The grass cross spacers

You must lay a protective layer as per the flat roof guidelines on top of the waterproof seal.

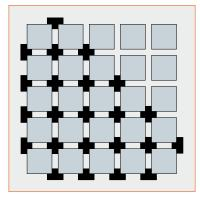
All junctions (with walls, doors, etc.) must be permanently protected against damage and it must be ensured that there is a fixed edge for the paving all the way around, so that it cannot shift in any direction.

A simple strip of gravel is not enough! What is needed here as a separation and fixed stop is, for example, a concrete block step laid lengthways. Alternatively, in the areas around the eaves, a robust, rigid edge made of angled steel or an appropriate flat steel bar.

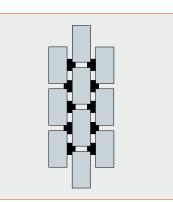
These fixed, rigid borders should be individually adapted to the configuration and set-up of the balcony or terrace.

## CHECK, PLAN, LAY

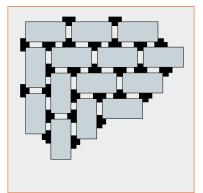
### 3. Laying slabs



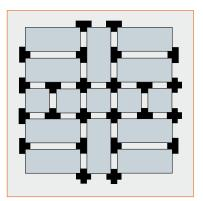
Stack bond



Running bond



Combination: with T-pieces only



Combination: with T-pieces and cross spacers

We recommend that first of all, using suitable tools and equipment, you sound out the maximum top edges of the paving so that you can see what height difference needs to be compensated by the grit bed.

You should then look for a crossways and lengthways side in order to establish a right angle for starting to lay the slabs. We recommend using two outer edges (eaves/parapets or similar) in order to begin laying whole slabs, extending out from the edges, within the right angle.

**Stack bond:** A cross spacer is inserted into every cross joint of the laid slabs. For the stability of the area it is necessary to use T-shaped grass joint spacers at the edge. The required number can be worked out from the size of the area to be laid. The number of cross spacers required reduces accordingly

**Running bond:** Laying in the running bond pattern is suited to all sorts of applications and also forms the solid basis for other combinations. For the running bond pattern you can order ready-made T-shape spacers from the factory.





Laying grass cross spacers

Required tools



Example of laying setts in stack bond pattern using grass cross spacers

After the setts are laid, the area should be compacted before the joints are filled in, as otherwise the cross spacers will get pushed back up.

The tools required for laying the slabs are a spirit level / straightedge and a rubber hammer.

The spirit level and straightedge are needed in order to remove the grit and lay the setts horizontally level and truly aligned.

Grass cross spacers are used primarily for courtyard areas and terraces in landscape gardening, on pathways, drives and in the construction of parking spaces for cars. Their use prevents ground sealing. The grass cross spacers are internally reinforced with cross-members so that they do not get pushed together. They can thus be laid in stack bond or running bond pattern.

Depending on the sub-surface, using grass cross spacers enables you to configure the joints in different ways – with coarse silica sand (grain size 2-4 mm), bedding grit (grain size 4 mm) or grass.

For use on courtyard areas or garage drives subsequently to be driven on by cars the grass cross spacers must additionally be stabilised using water-permeable single grain mortar (at least 10 mm deep), e.g. from Schomburg or PCI Pavifix. The company carrying out the work must check whether the sub-surface and the structure of the paving are suitable for vehicular use.

### **INSULATION: STABILITY UNDER HIGH PRES**

### Research on the pressure resistance of thermal insulation materials

Recommended XPS / foam insulating materials for laying paving slabs on pedestal supports for balconies, terraces and green roofs

Product     Insulating material     Manufacturer material     Pressure resistance Compression aresure networks (Compression aresure networks)     Long-term pressure resistance (Compression aresure networks)       Austrotherm XPS Top 50, d = 50 - 120 mm (single layer)     XPS     Jackon Insulation     300/390     130       Jackodur KF 500 Standard, d = 50 - 120 mm (single layer)     XPS     Jackon Insulation     500     180       Jackodur KF 700 Standard, d = 50 - 120 mm (single layer)     XPS     Jackon Insulation     700     250       Styrodur 3000 CS, d = 40 - 120 mm (single layer)     XPS     BASF     300     110       Styrodur 3000 CS, d = 40 - 120 mm (single layer)     XPS     BASF     300     130       Styrodur 3000 CS, d = 40 - 120 mm (single layer)     XPS     BASF     300     130       Styrodur 3000 CS, d = 40 - 120 mm (single layer)     XPS     BASF					
Austrotherm XPS Top 50, d = 50 - 120 mm (single layer)XPSAustrothermAustrotherm500180Austrotherm XPS Top 70, d = 80 - 120 mm (single layer)XPSAustrotherm700250Jackodur KF 300 Standard, d = 140 - 300 mm (single layer)XPSJackon Insulation300/390130Jackodur KF 300 Standard, d = 50 - 120 mm (single layer)XPSJackon Insulation300/390130Jackodur KF 200 Standard, d = 50 - 120 mm (single layer)XPSJackon Insulation300/390130Jackodur KF 700 Standard, d = 50 - 120 mm (single layer)XPSJackon Insulation500180Jackodur KF 700 Standard, d = 140 - 300 mm (single layer)XPSJackon Insulation700250Jackodur KF 700 Standard, d = 140 - 300 mm (single layer)XPSJackon Insulation700250Styrodur 3000 CS, d = 40 - 120 mm (single layer)XPSBASF300110Styrodur 3000 CS, d = 40 - 120 mm (multi-layer)XPSBASF300130Styrodur 303 S CS, d = 140 - 200 mm (single layer)XPSBASF300130Styrodur 303 S CS, d = 140 - 100 mm (single layer)XPSBASF300130Styrodur 303 S CS, d = 140 - 100 mm (single layer)XPSBASF300130Styrodur 303 S CS, d = 140 - 120 mm (single layer)XPSBASF300130Styrodur 4000 CS, d = 40 - 120 mm (single layer)XPSBASF300130Styrodur 4000 CS, d = 40 - 120 mm (single layer)XPSBASF500180	Product	Insulating	Manufacturer	Pressure resistance	Long-term pressure resistance
Austrotherm XPS Top 70, d = 80 - 120 mm (single layer)     XPS     Austrotherm     700     250       Jackodur KF 300 Standard, d = 50 - 120 mm (single layer)     XPS     Jackon Insulation     300/390     130       Jackodur KF 300 Standard, d = 50 - 120 mm (single layer)     XPS     Jackon Insulation     300/390     130       Jackodur KF 500 Standard, d = 50 - 120 mm (single layer)     XPS     Jackon Insulation     500     180       Jackodur KF 700 Standard, d = 140 - 300 mm (single layer)     XPS     Jackon Insulation     700     250       Jackodur KF 700 Standard, d = 140 - 300 mm (single layer)     XPS     Jackon Insulation     700     250       Styrodur 3000 CS, d = 40 - 120 mm (single layer)     XPS     BASF     300     110       Styrodur 3000 CS, d = 40 - 120 mm (single layer)     XPS     BASF     300     110       Styrodur 3000 CS, d = 40 - 120 mm (single layer)     XPS     BASF     300     130       Styrodur 3035 CS, d = 40 - 120 mm (single layer)     XPS     BASF     300     130       Styrodur 3035 CS, d = 40 - 120 mm (single layer)     XPS     BASF     300     130       Styrodur 4000 CS, d = 40		material			
Jackodur KF 300 Standard, d = 50 - 120 mm (single layer)     XPS     Jackodur KF 300 Standard, d = 140 - 300 mm (single layer)     XPS     Jackodur KF 500 Standard, d = 50 - 120 mm (single layer)     XPS     Jackodur KF 500 Standard, d = 50 - 120 mm (single layer)     XPS     Jackon Insulation     500     180       Jackodur KF 500 Standard, d = 50 - 120 mm (single layer)     XPS     Jackon Insulation     500     180       Jackodur KF 700 Standard, d = 50 - 120 mm (single layer)     XPS     Jackon Insulation     700     250       Jackodur KF 700 Standard, d = 140 - 300 mm (single layer)     XPS     Jackon Insulation     700     250       Styrodur 3000 CS, d = 40 - 120 mm (single layer)     XPS     BASF     300     110       Styrodur 3000 CS, d = 40 - 120 mm (single layer)     XPS     BASF     300     110       Styrodur 3030 CS, d = 40 - 120 mm (single layer)     XPS     BASF     300     130       Styrodur 3035 CS, d = 40 - 120 mm (single layer)     XPS     BASF     300     130       Styrodur 3035 CS, d = 40 - 120 mm (single layer)     XPS     BASF     300     130       Styrodur 4000 CS, d = 40 - 120 mm (single layer)     XPS     BASF     500	Austrotherm XPS Top 50, d = 50 - 120 mm (single layer)	XPS	Austrotherm	500	180
Jackodur KF 200 Standard, d = 140 - 300 mm (single layer)     XPS     Jackon Insulation     300/390     130       Jackodur KF 200 Standard, d = 140 - 300 mm (single layer)     XPS     Jackon Insulation     500     180       Jackodur KF 700 Standard, d = 140 - 300 mm (single layer)     XPS     Jackon Insulation     700     250       Jackodur KF 700 Standard, d = 140 - 300 mm (single layer)     XPS     Jackon Insulation     700     250       Styrodur 3000 CS, d = 40 - 120 mm (single layer)     XPS     BASF     300     110       Styrodur 3000 CS, d = 40 - 120 mm (multi-layer)     XPS     BASF     300     110       Styrodur 3000 CS, d = 40 - 120 mm (multi-layer)     XPS     BASF     300     130       Styrodur 3000 CS, d = 40 - 120 mm (multi-layer)     XPS     BASF     300     130       Styrodur 3035 CS, d = 40 - 120 mm (multi-layer)     XPS     BASF     300     130       Styrodur 4000 CS, d = 40 - 120 mm (multi-layer)     XPS     BASF     300     130       Styrodur 4000 CS, d = 40 - 120 mm (multi-layer)     XPS     BASF     500     180       Styrodur 4000 CS, d = 40 - 120 mm (multi-layer)     XP	Austrotherm XPS Top 70, d = 80 - 120 mm (single layer)	XPS	Austrotherm	700	250
Jackodur KF 500 Standard, d = 50 - 120 mm (single layer)     XPS     Jackon Insulation     500     180       Jackodur KF 700 Standard, d = 140 - 300 mm (single layer)     XPS     Jackon Insulation     700     250       Jackodur KF 700 Standard, d = 140 - 300 mm (single layer)     XPS     Jackon Insulation     700     250       Styrodur 3000 CS, d = 40 - 120 mm (single layer)     XPS     BASF     300     110       Styrodur 3000 CS, d = 40 - 120 mm (multi-layer)     XPS     BASF     300     130       Styrodur 3035 CS, d = 40 - 120 mm (single layer)     XPS     BASF     300     130       Styrodur 3035 CS, d = 40 - 120 mm (multi-layer)     XPS     BASF     300     130       Styrodur 3035 CS, d = 40 - 120 mm (single layer)     XPS     BASF     300     130       Styrodur 3035 CS, d = 40 - 120 mm (single layer)     XPS     BASF     300     130       Styrodur 4000 CS, d = 140 - 160 mm (single layer)     XPS     BASF     500     180       Styrodur 4000 CS, d = 40 - 120 mm (single layer)     XPS     BASF     500     180       Styrodur 4000 CS, d = 40 - 120 mm (single layer)     XPS     BA	Jackodur KF 300 Standard, d = 50 – 120 mm (single layer)	XPS	Jackon Insulation	300/390	130
Jackodur KF 500 Standard, d = 140 - 300 mm (single layer)     XPS     Jackon Insulation     500     180       Jackodur KF 700 Standard, d = 50 - 120 mm (single layer)     XPS     Jackon Insulation     700     250       Styrodur 3000 CS, d = 40 - 120 mm (single layer)     XPS     BASF     300     110       Styrodur 3000 CS, d = 40 - 200 mm (single layer)     XPS     BASF     300     110       Styrodur 3000 CS, d = 40 - 120 mm (single layer)     XPS     BASF     300     110       Styrodur 3035 CS, d = 40 - 120 mm (single layer)     XPS     BASF     300     130       Styrodur 3035 CS, d = 40 - 120 mm (single layer)     XPS     BASF     300     130       Styrodur 3035 CS, d = 40 - 120 mm (single layer)     XPS     BASF     300     130       Styrodur 3035 CS, d = 40 - 120 mm (single layer)     XPS     BASF     500     180       Styrodur 4000 CS, d = 40 - 120 mm (single layer)     XPS     BASF     500     180       Styrodur 4000 CS, d = 40 - 120 mm (single layer)     XPS     BASF     500     180       Styrodur 5000 CS, d = 40 - 120 mm (multi-layer)     XPS     BASF     50	Jackodur KF 300 Standard, d = 140 – 300 mm (single layer)	XPS	Jackon Insulation	300/390	130
Jackodur KF 700 Standard, d = 50 - 120 mm (single layer)     XPS     Jackon Insulation     700     250       Jackodur KF 700 Standard, d = 140 - 300 mm (single layer)     XPS     Jackon Insulation     700     250       Styrodur 3000 CS, d = 40 - 120 mm (single layer)     XPS     BASF     300     110       Styrodur 3000 CS, d = 40 - 120 mm (single layer)     XPS     BASF     300     110       Styrodur 3000 CS, d = 40 - 120 mm (single layer)     XPS     BASF     300     110       Styrodur 3035 CS, d = 40 - 120 mm (single layer)     XPS     BASF     300     130       Styrodur 3035 CS, d = 40 - 120 mm (single layer)     XPS     BASF     300     130       Styrodur 4000 CS, d = 40 - 120 mm (single layer)     XPS     BASF     500     180       Styrodur 4000 CS, d = 40 - 120 mm (single layer)     XPS     BASF     500     180       Styrodur 4000 CS, d = 40 - 120 mm (multi-layer)     XPS     BASF     500     180       Styrodur 4000 CS, d = 40 - 120 mm (multi-layer)     XPS     BASF     500     180       Styrodur 5000 CS, d = 40 - 120 mm (multi-layer)     XPS     BASF     500<	Jackodur KF 500 Standard, d = 50 – 120 mm (single layer)	XPS	Jackon Insulation	500	180
Jackodur KF 700 Standard, d = 140 – 300 mm (single layer)     XPS     Jackon Insulation     700     250       Styrodur 3000 CS, d = 40 – 120 mm (single layer)     XPS     BASF     300     110       Styrodur 3000 CS, d = 40 – 120 mm (single layer)     XPS     BASF     300     110       Styrodur 3030 CS, d = 40 – 120 mm (single layer)     XPS     BASF     300     110       Styrodur 3035 CS, d = 40 – 120 mm (single layer)     XPS     BASF     300     130       Styrodur 3035 CS, d = 40 – 120 mm (single layer)     XPS     BASF     300     130       Styrodur 3035 CS, d = 40 – 120 mm (single layer)     XPS     BASF     300     130       Styrodur 3035 CS, d = 40 – 120 mm (single layer)     XPS     BASF     500     180       Styrodur 4000 CS, d = 140 – 160 mm (single layer)     XPS     BASF     500     180       Styrodur 4000 CS, d = 40 – 120 mm (multi-layer)     XPS     BASF     500     180       Styrodur 4000 CS, d = 40 – 120 mm (single layer)     XPS     BASF     500     180       Styrodur 5000 CS, d = 40 – 120 mm (single layer)     XPS     BASF     700     2	Jackodur KF 500 Standard, d = 140 – 300 mm (single layer)	XPS	Jackon Insulation	500	180
Styrodur 3000 CS, d = 40 - 120 mm (single layer)     XPS     BASF     300     110       Styrodur 3000 CS, d = 140 - 200 mm (single layer)     XPS     BASF     300     110       Styrodur 3000 CS, d = 40 - 120 mm (single layer)     XPS     BASF     300     110       Styrodur 3035 CS, d = 40 - 120 mm (single layer)     XPS     BASF     300     130       Styrodur 3035 CS, d = 40 - 120 mm (single layer)     XPS     BASF     300     130       Styrodur 3035 CS, d = 40 - 120 mm (multi-layer)     XPS     BASF     300     130       Styrodur 4000 CS, d = 140 - 160 mm (single layer)     XPS     BASF     500     180       Styrodur 4000 CS, d = 40 - 120 mm (multi-layer)     XPS     BASF     500     180       Styrodur 4000 CS, d = 40 - 120 mm (multi-layer)     XPS     BASF     500     180       Styrodur 5000 CS, d = 40 - 120 mm (multi-layer)     XPS     BASF     700     250       Ursa XPS D N-III-L, d = 50 - 120 mm (single layer)     XPS     Ursa     300     130       Ursa XPS D N-V-L, d = 50 - 120 mm (single layer)     XPS     Ursa     300     130	Jackodur KF 700 Standard, d = 50 – 120 mm (single layer)	XPS	Jackon Insulation	700	250
Styrodur 3000 CS, d = 140 - 200 mm (single layer)     XPS     BASF     300     110       Styrodur 3000 CS, d = 40 - 120 mm (single layer)     XPS     BASF     300     110       Styrodur 3035 CS, d = 40 - 120 mm (single layer)     XPS     BASF     300     130       Styrodur 3035 CS, d = 40 - 120 mm (single layer)     XPS     BASF     300     130       Styrodur 3035 CS, d = 40 - 120 mm (single layer)     XPS     BASF     300     130       Styrodur 4000 CS, d = 40 - 120 mm (single layer)     XPS     BASF     500     180       Styrodur 4000 CS, d = 40 - 120 mm (single layer)     XPS     BASF     500     180       Styrodur 4000 CS, d = 40 - 120 mm (multi-layer)     XPS     BASF     500     180       Styrodur 5000 CS, d = 40 - 120 mm (multi-layer)     XPS     BASF     700     250       Styrodur 5000 CS, d = 40 - 120 mm (multi-layer)     XPS     BASF     700     250       Ursa XPS D N-III-L, d = 50 - 120 mm (multi-layer)     XPS     Ursa     300     130       Ursa XPS D N-VL, d = 50 - 120 mm (multi-layer)     XPS     Ursa     300     130 <tr< td=""><td>Jackodur KF 700 Standard, d = 140 – 300 mm (single layer)</td><td>XPS</td><td>Jackon Insulation</td><td>700</td><td>250</td></tr<>	Jackodur KF 700 Standard, d = 140 – 300 mm (single layer)	XPS	Jackon Insulation	700	250
Styrodur 3000 CS, d = 40 - 120 mm (multi-layer)     XPS     BASF     300     110       Styrodur 3035 CS, d = 40 - 120 mm (single layer)     XPS     BASF     300     130       Styrodur 3035 CS, d = 40 - 120 mm (single layer)     XPS     BASF     300     130       Styrodur 3035 CS, d = 40 - 120 mm (single layer)     XPS     BASF     300     130       Styrodur 4000 CS, d = 40 - 120 mm (single layer)     XPS     BASF     500     180       Styrodur 4000 CS, d = 40 - 120 mm (single layer)     XPS     BASF     500     180       Styrodur 4000 CS, d = 40 - 120 mm (single layer)     XPS     BASF     500     180       Styrodur 4000 CS, d = 40 - 120 mm (single layer)     XPS     BASF     500     180       Styrodur 5000 CS, d = 40 - 120 mm (single layer)     XPS     BASF     700     250       Styrodur 5000 CS, d = 40 - 120 mm (single layer)     XPS     BASF     700     250       Ursa XPS D N-III-L, d = 50 - 120 mm (single layer)     XPS     Ursa     300     130       Ursa XPS D N-VII, d = 50 - 120 mm (multi-layer)     XPS     Ursa     500     180	Styrodur 3000 CS, d = 40 – 120 mm (single layer)	XPS	BASF	300	110
Styrodur 3035 CS, d = 40 - 120 mm (single layer)     XPS     BASF     300     130       Styrodur 3035 CS, d = 140 - 200 mm (single layer)     XPS     BASF     300     130       Styrodur 3035 CS, d = 40 - 120 mm (multi-layer)     XPS     BASF     300     130       Styrodur 4000 CS, d = 40 - 120 mm (single layer)     XPS     BASF     500     180       Styrodur 4000 CS, d = 40 - 120 mm (single layer)     XPS     BASF     500     180       Styrodur 4000 CS, d = 40 - 120 mm (single layer)     XPS     BASF     500     180       Styrodur 5000 CS, d = 40 - 120 mm (single layer)     XPS     BASF     500     180       Styrodur 5000 CS, d = 40 - 120 mm (single layer)     XPS     BASF     700     250       Ursa XPS D N-III-L, d = 50 - 120 mm (single layer)     XPS     Ursa     300     130       Ursa XPS D N-III-L, d = 50 - 120 mm (single layer)     XPS     Ursa     300     130       Ursa XPS D N-III-L, d = 50 - 120 mm (single layer)     XPS     Ursa     300     130       Ursa XPS D N-VL, d = 50 - 120 mm (single layer)     XPS     Ursa     500     180	Styrodur 3000 CS, d = 140 – 200 mm (single layer)	XPS	BASF	300	110
Styrodur 3035 CS, d = 140 - 200 mm (single layer)     XPS     BASF     300     130       Styrodur 3035 CS, d = 40 - 120 mm (multi-layer)     XPS     BASF     300     130       Styrodur 4000 CS, d = 40 - 120 mm (single layer)     XPS     BASF     500     180       Styrodur 4000 CS, d = 40 - 120 mm (single layer)     XPS     BASF     500     180       Styrodur 4000 CS, d = 40 - 120 mm (single layer)     XPS     BASF     500     180       Styrodur 5000 CS, d = 40 - 120 mm (single layer)     XPS     BASF     700     250       Styrodur 5000 CS, d = 40 - 120 mm (single layer)     XPS     BASF     700     250       Ursa XPS D N-III-L, d = 50 - 120 mm (single layer)     XPS     Ursa     300     130       Ursa XPS D N-III-L, d = 50 - 120 mm (single layer)     XPS     Ursa     300     130       Ursa XPS D N-V-L, d = 50 - 120 mm (multi-layer)     XPS     Ursa     300     130       Ursa XPS D N-V-L, d = 50 - 120 mm (multi-layer)     XPS     Ursa     300     130       Ursa XPS D N-V-L, d = 50 - 120 mm (multi-layer)     XPS     Ursa     700     250	Styrodur 3000 CS, d = 40 – 120 mm (multi-layer)	XPS	BASF	300	110
Styrodur 3035 CS, d = 40 - 120 mm (multi-layer)     XPS     BASF     300     130       Styrodur 4000 CS, d = 40 - 120 mm (single layer)     XPS     BASF     500     180       Styrodur 4000 CS, d = 40 - 120 mm (single layer)     XPS     BASF     500     180       Styrodur 4000 CS, d = 40 - 120 mm (single layer)     XPS     BASF     500     180       Styrodur 5000 CS, d = 40 - 120 mm (single layer)     XPS     BASF     500     180       Styrodur 5000 CS, d = 40 - 120 mm (single layer)     XPS     BASF     700     250       Styrodur 5000 CS, d = 40 - 120 mm (single layer)     XPS     BASF     700     250       Ursa XPS D N-III-L, d = 50 - 120 mm (single layer)     XPS     Ursa     300     130       Ursa XPS D N-III-L, d = 50 - 120 mm (single layer)     XPS     Ursa     300     130       Ursa XPS D N-VL, L, d = 50 - 120 mm (single layer)     XPS     Ursa     300     130       Ursa XPS D N-VL, L, d = 50 - 120 mm (multi-layer)     XPS     Ursa     500     180       Ursa XPS D N-VL, L, d = 50 - 120 mm (single layer)     XPS     Ursa     700     250 </td <td>Styrodur 3035 CS, d = 40 – 120 mm (single layer)</td> <td>XPS</td> <td>BASF</td> <td>300</td> <td>130</td>	Styrodur 3035 CS, d = 40 – 120 mm (single layer)	XPS	BASF	300	130
Styrodur 4000 CS, d = 40 - 120 mm (single layer)     XPS     BASF     500     180       Styrodur 4000 CS, d = 140 - 160 mm (single layer)     XPS     BASF     500     180       Styrodur 4000 CS, d = 40 - 120 mm (multi-layer)     XPS     BASF     500     180       Styrodur 4000 CS, d = 40 - 120 mm (single layer)     XPS     BASF     500     180       Styrodur 5000 CS, d = 40 - 120 mm (single layer)     XPS     BASF     700     250       Styrodur 5000 CS, d = 40 - 120 mm (multi-layer)     XPS     BASF     700     250       Ursa XPS D N-III-L, d = 50 - 120 mm (single layer)     XPS     Ursa     300     130       Ursa XPS D N-III-L, d = 50 - 120 mm (single layer)     XPS     Ursa     300     130       Ursa XPS D N-III-L, d = 50 - 120 mm (single layer)     XPS     Ursa     300     130       Ursa XPS D N-VL, d = 50 - 120 mm (multi-layer)     XPS     Ursa     300     130       Ursa XPS D N-VL, d = 50 - 120 mm (multi-layer)     XPS     Ursa     500     180       Ursa XPS D N-VIL, d = 50 - 120 mm (multi-layer)     XPS     Ursa     700     250	Styrodur 3035 CS, d = 140 – 200 mm (single layer)	XPS	BASF	300	130
Styrodur 4000 CS, d = 140 - 160 mm (single layer)     XPS     BASF     500     180       Styrodur 4000 CS, d = 40 - 120 mm (multi-layer)     XPS     BASF     500     180       Styrodur 5000 CS, d = 40 - 120 mm (single layer)     XPS     BASF     700     250       Styrodur 5000 CS, d = 40 - 120 mm (single layer)     XPS     BASF     700     250       Styrodur 5000 CS, d = 40 - 120 mm (single layer)     XPS     BASF     700     250       Ursa XPS D N-III-L, d = 50 - 120 mm (single layer)     XPS     Ursa     300     130       Ursa XPS D N-III-L, d = 50 - 120 mm (single layer)     XPS     Ursa     300     130       Ursa XPS D N-VL, d = 50 - 120 mm (single layer)     XPS     Ursa     300     130       Ursa XPS D N-VL, d = 50 - 120 mm (single layer)     XPS     Ursa     500     180       Ursa XPS D N-VL, d = 50 - 120 mm (single layer)     XPS     Ursa     500     180       Ursa XPS D N-VII-L, d = 50 - 120 mm (multi-layer)     XPS     Ursa     700     250       Ursa XPS D N-VII-L, d = 50 - 120 mm (multi-layer)     XPS     Ursa     700     250	Styrodur 3035 CS, d = 40 – 120 mm (multi-layer)	XPS	BASF	300	130
Styrodur 4000 CS, d = 40 - 120 mm (multi-layer)     XPS     BASF     500     180       Styrodur 5000 CS, d = 40 - 120 mm (single layer)     XPS     BASF     700     250       Styrodur 5000 CS, d = 40 - 120 mm (multi-layer)     XPS     BASF     700     250       Ursa XPS D N-III-L, d = 50 - 120 mm (single layer)     XPS     Ursa     300     130       Ursa XPS D N-III-L, d = 50 - 120 mm (single layer)     XPS     Ursa     300     130       Ursa XPS D N-III-L, d = 50 - 120 mm (single layer)     XPS     Ursa     300     130       Ursa XPS D N-VL, d = 50 - 120 mm (single layer)     XPS     Ursa     300     130       Ursa XPS D N-VL, d = 50 - 120 mm (single layer)     XPS     Ursa     500     180       Ursa XPS D N-VI-L, d = 50 - 120 mm (multi-layer)     XPS     Ursa     700     250       Ursa XPS D N-VI-L, d = 50 - 120 mm (single layer)     XPS     Ursa     700     250       Ursa XPS D N-VI-L, d = 50 - 120 mm (multi-layer)     XPS     Ursa     700     250       Ursa XPS D N-VI-L, d = 50 - 120 mm (multi-layer)     XPS     Ursa     700     250	Styrodur 4000 CS, d = 40 – 120 mm (single layer)	XPS	BASF	500	180
Styrodur 5000 CS, d = 40 - 120 mm (single layer)XPSBASF700250Styrodur 5000 CS, d = 40 - 120 mm (multi-layer)XPSBASF700250Ursa XPS D N-III-L, d = 50 - 120 mm (single layer)XPSUrsa300130Ursa XPS D N-III-L, d = 140 - 160 mm (single layer)XPSUrsa300130Ursa XPS D N-III-L, d = 50 - 120 mm (multi-layer)XPSUrsa300130Ursa XPS D N-V-L, d = 50 - 120 mm (multi-layer)XPSUrsa300130Ursa XPS D N-V-L, d = 50 - 120 mm (single layer)XPSUrsa500180Ursa XPS D N-V-L, d = 50 - 120 mm (multi-layer)XPSUrsa500180Ursa XPS D N-VIL, d = 50 - 120 mm (multi-layer)XPSUrsa500180Ursa XPS D N-VIL, d = 50 - 120 mm (multi-layer)XPSUrsa700250Ursa XPS D N-VIL, d = 50 - 120 mm (multi-layer)XPSUrsa700250Ursa XPS D N-VIL, d = 50 - 120 mm (multi-layer)XPSUrsa700250Ursa XPS D N-VIL, d = 50 - 120 mm (multi-layer)XPSUrsa700250Ursa XPS D N-VIL, d = 50 - 120 mm (multi-layer)XPSUrsa700250Foamglas Platten T4+Cellular glassFoamglas600190Foamglas Platten FCellular glassFoamglas1600380Foamglas Floor Board T4+Cellular glassFoamglas600190Foamglas Floor Board S3Cellular glassFoamglas900250	Styrodur 4000 CS, d = 140 – 160 mm (single layer)	XPS	BASF	500	180
Styrodur 5000 CS, d = 40 - 120 mm (multi-layer)XPSBASF700250Ursa XPS D N-III-L, d = 50 - 120 mm (single layer)XPSUrsa300130Ursa XPS D N-III-L, d = 140 - 160 mm (single layer)XPSUrsa300130Ursa XPS D N-III-L, d = 50 - 120 mm (multi-layer)XPSUrsa300130Ursa XPS D N-V-L, d = 50 - 120 mm (multi-layer)XPSUrsa300130Ursa XPS D N-V-L, d = 50 - 120 mm (single layer)XPSUrsa500180Ursa XPS D N-V-L, d = 50 - 120 mm (single layer)XPSUrsa500180Ursa XPS D N-V-L, d = 50 - 120 mm (single layer)XPSUrsa500180Ursa XPS D N-VII-L, d = 50 - 120 mm (multi-layer)XPSUrsa700250Ursa XPS D N-VII-L, d = 50 - 120 mm (multi-layer)XPSUrsa700250Ursa XPS D N-VII-L, d = 50 - 120 mm (multi-layer)XPSUrsa700250Ursa XPS D N-VII-L, d = 50 - 120 mm (multi-layer)XPSUrsa700250Ursa XPS D N-VII-L, d = 50 - 120 mm (multi-layer)XPSUrsa700250Foamglas Platten T4+Cellular glassFoamglas600190Foamglas Platten T4+Cellular glassFoamglas1600380Foamglas Floor Board T4+Cellular glassFoamglas600190Foamglas Floor Board S3Cellular glassFoamglas900250	Styrodur 4000 CS, d = 40 – 120 mm (multi-layer)	XPS	BASF	500	180
UrsaXPSUrsa300130UrsaXPSN-III-L, d = 50 - 120 mm (single layer)XPSUrsa300130UrsaXPSN-III-L, d = 140 - 160 mm (single layer)XPSUrsa300130UrsaXPS D N-III-L, d = 50 - 120 mm (multi-layer)XPSUrsa300130UrsaXPS D N-V-L, d = 50 - 120 mm (single layer)XPSUrsa500180UrsaXPS D N-V-L, d = 50 - 120 mm (multi-layer)XPSUrsa500180UrsaXPS D N-V-L, d = 50 - 120 mm (multi-layer)XPSUrsa500180UrsaXPS D N-VIL, d = 50 - 120 mm (single layer)XPSUrsa700250UrsaXPS D N-VII-L, d = 50 - 120 mm (single layer)XPSUrsa700250UrsaXPS D N-VII-L, d = 50 - 120 mm (multi-layer)XPSUrsa700250UrsaXPS D N-VII-L, d = 50 - 120 mm (multi-layer)XPSUrsa700250UrsaXPS D N-VII-L, d = 50 - 120 mm (multi-layer)XPSUrsa700250Foamglas Platten T4+Cellular glassFoamglas600190Foamglas Platten T4+Cellular glassFoamglas1600380Foamglas Floor Board T4+Cellular glassFoamglas600190Foamglas Floor Board S3Cellular glassFoamglas900250	Styrodur 5000 CS, d = 40 - 120 mm (single layer)	XPS	BASF	700	250
Ursa XPS D N-III-L, d = 140 - 160 mm (single layer)XPSUrsa300130Ursa XPS D N-III-L, d = 50 - 120 mm (multi-layer)XPSUrsa300130Ursa XPS D N-V-L, d = 50 - 120 mm (single layer)XPSUrsa500180Ursa XPS D N-V-L, d = 50 - 120 mm (multi-layer)XPSUrsa500180Ursa XPS D N-V-L, d = 50 - 120 mm (multi-layer)XPSUrsa500180Ursa XPS D N-VI-L, d = 50 - 120 mm (single layer)XPSUrsa700250Ursa XPS D N-VII-L, d = 50 - 120 mm (multi-layer)XPSUrsa700250Ursa XPS D N-VII-L, d = 50 - 120 mm (multi-layer)XPSUrsa700250Foamglas Platten T4+Cellular glassFoamglas600190Foamglas Platten T4+Cellular glassFoamglas1600380Foamglas Floor Board T4+Cellular glassFoamglas600190Foamglas Floor Board S3Cellular glassFoamglas900250	Styrodur 5000 CS, d = 40 – 120 mm (multi-layer)	XPS	BASF	700	250
Ursa XPS D N-III-L, d = 50 - 120 mm (multi-layer)XPSUrsa300130Ursa XPS D N-V-L, d = 50 - 120 mm (single layer)XPSUrsa500180Ursa XPS D N-V-L, d = 50 - 120 mm (multi-layer)XPSUrsa500180Ursa XPS D N-VIL, d = 50 - 120 mm (multi-layer)XPSUrsa700250Ursa XPS D N-VIL, d = 50 - 120 mm (single layer)XPSUrsa700250Ursa XPS D N-VIL, d = 50 - 120 mm (multi-layer)XPSUrsa700250Foamglas Platten T4+Cellular glassFoamglas600190Foamglas Platten T4+Cellular glassFoamglas900250Foamglas Platten T4+Cellular glassFoamglas1600380Foamglas Platten FCellular glassFoamglas1600380Foamglas Floor Board T4+Cellular glassFoamglas600190Foamglas Floor Board S3Cellular glassFoamglas900250	Ursa XPS D N-III-L, d = 50 – 120 mm (single layer)	XPS	Ursa	300	130
Ursa XPS D N-V-L, d = 50 - 120 mm (single layer)XPSUrsa500180Ursa XPS D N-V-L, d = 50 - 120 mm (multi-layer)XPSUrsa500180Ursa XPS D N-VIL, d = 50 - 120 mm (single layer)XPSUrsa700250Ursa XPS D N-VIL, d = 50 - 120 mm (multi-layer)XPSUrsa700250Ursa XPS D N-VIL, d = 50 - 120 mm (multi-layer)XPSUrsa700250Foamglas Platten T4+Cellular glassFoamglas600190Foamglas Platten T4+Cellular glassFoamglas900250Foamglas Platten FCellular glassFoamglas1600380Foamglas Floor Board T4+Cellular glassFoamglas600190Foamglas Floor Board S3Cellular glassFoamglas900250	Ursa XPS D N-III-L, d = 140 – 160 mm (single layer)	XPS	Ursa	300	130
Ursa XPS D N-V-L, d = 50 – 120 mm (multi-layer)XPSUrsa500180Ursa XPS D N-VII-L, d = 50 – 120 mm (single layer)XPSUrsa700250Ursa XPS D N-VII-L, d = 50 – 120 mm (multi-layer)XPSUrsa700250Foamglas Platten T4+Cellular glassFoamglas600190Foamglas Platten T4+Cellular glassFoamglas900250Foamglas Platten T4+Cellular glassFoamglas900250Foamglas Platten T4+Cellular glassFoamglas1600380Foamglas Floor Board T4+Cellular glassFoamglas600190Foamglas Floor Board S3Cellular glassFoamglas900250	Ursa XPS D N-III-L, d = 50 – 120 mm (multi-layer)	XPS	Ursa	300	130
Ursa XPS D N-VII-L, d = 50 - 120 mm (single layer)XPSUrsa700250Ursa XPS D N-VII-L, d = 50 - 120 mm (multi-layer)XPSUrsa700250Foamglas Platten T4+Cellular glassFoamglas600190Foamglas Platten T4+Cellular glassFoamglas900250Foamglas Platten T4+Cellular glassFoamglas900250Foamglas Platten T4+Cellular glassFoamglas900250Foamglas Platten FCellular glassFoamglas1600380Foamglas Floor Board T4+Cellular glassFoamglas600190Foamglas Floor Board S3Cellular glassFoamglas900250	Ursa XPS D N-V-L, d = 50 – 120 mm (single layer)	XPS	Ursa	500	180
Ursa XPS D N-VII-L, d = 50 - 120 mm (multi-layer)XPSUrsa700250Foamglas Platten T4+Cellular glassFoamglas600190Foamglas Platten T4+Cellular glassFoamglas900250Foamglas Platten T4+Cellular glassFoamglas900250Foamglas Platten FCellular glassFoamglas1600380Foamglas Floor Board T4+Cellular glassFoamglas600190Foamglas Floor Board S3Cellular glassFoamglas900250	Ursa XPS D N-V-L, d = 50 – 120 mm (multi-layer)	XPS	Ursa	500	180
Foamglas Platten T4+Cellular glassFoamglas600190Foamglas Platten T4+Cellular glassFoamglas900250Foamglas Platten FCellular glassFoamglas1600380Foamglas Floor Board T4+Cellular glassFoamglas600190Foamglas Floor Board S3Cellular glassFoamglas900250	Ursa XPS D N-VII-L, d = 50 – 120 mm (single layer)	XPS	Ursa	700	250
Foamglas Platten T4+Cellular glassFoamglas900250Foamglas Platten FCellular glassFoamglas1600380Foamglas Floor Board T4+Cellular glassFoamglas600190Foamglas Floor Board S3Cellular glassFoamglas900250	Ursa XPS D N-VII-L, d = 50 – 120 mm (multi-layer)	XPS	Ursa	700	250
Foamglas Platten FCellular glassFoamglas1600380Foamglas Floor Board T4+Cellular glassFoamglas600190Foamglas Floor Board S3Cellular glassFoamglas900250	Foamglas Platten T4+	Cellular glass	Foamglas	600	190
Foamglas Floor Board T4+Cellular glassFoamglas600190Foamglas Floor Board S3Cellular glassFoamglas900250	Foamglas Platten T4+	Cellular glass	Foamglas	900	250
Foamglas Floor Board S3Cellular glassFoamglas900250	Foamglas Platten F	Cellular glass	Foamglas	1600	380
	Foamglas Floor Board T4+	Cellular glass	Foamglas	600	190
Foamglas Floor Board F Cellular glass Foamglas 1600 380	Foamglas Floor Board S3	Cellular glass	Foamglas	900	250
	Foamglas Floor Board F	Cellular glass	Foamglas	1600	380

### SURE

## GRASS CROSS SPACERS

Measured value of the compression strength [kN/m²]	Note (Source)
255	Technical data / licence
340	Technical data / licence
175	Technical data / licence
140	Technical data / licence
250	Technical data / licence
210	Technical data / licence
320	Technical data / licence
255	Technical data / licence
150	Technical data / licence
150	Technical data / licence
150	Technical data / licence
185	Technical data / licence
185	Technical data / licence
185	Technical data / licence
255	Technical data / licence
255	Technical data / licence
255	Technical data / licence
355	Technical data / licence
355	Technical data / licence
185	Product data sheet
185	Product data sheet
185	Product data sheet
255	Product data sheet
255	Product data sheet
355	Product data sheet
355	Product data sheet
270	Product data sheet
350	Product data sheet
530	Product data sheet
270	Product data sheet
350	Product data sheet
530	Product data sheet

### Insulating material manufacturers

Austrotherm Dämmstoffe GmbH, Hirtenweg 15, 19322 Wittenberge, Germany www.austrotherm.de

JACKON Insulation GmbH, Carl-Benz-Straße 8, 33803 Steinhagen, Germany www.jackon-insulation.com

BASF SE Performance Materials, Carl-Bosch-Straße 38, 67056 Ludwigshafen, Germany www.styrodur.de

Ursa Deutschland GmbH, Carl-Friedrich-Benz-Straße 46-48, 04509 Delitzsch, Germany www.ursa.de

Deutsche Foamglas GmbH, Itterpark 1, 40724 Hilden , Germany www.foamglas.de

### KAIM – THE COMPANY

For more than 40 years, the Hans Kaim company has been firmly in family hands, standing with its name for extreme expertise in the field of paving slab pads, height-adjustable pedestal supports on balconies and terraces and for cross spacers in the garden and landscaping and tiling trades. Hans Kaim, after whom the company is named, transformed his business in 1977 from one supplying components to the toys industry into a firm with its own products. Since then the company's affairs have already been managed by three generations of the female side of the family: Hans Kaim's wife Veronika Kaim and daughter Magdalena Kraiß-Güdü (1979-2011) and now granddaughter Meryem Güdü (since 2012).

As specialists for paving slab pads, pedestals and cross spacers, Kaim has been making high-quality products for many years. All staff at the family business in Oberschwarzach, Germany also constantly work on improving this high standard still further. A particularly important element in this is dialogue with specialist retailers, users, planners and architects. In this way ideas and suggestions get incorporated from practitioners in the field and turned into new features and enhancements and specialist knowledge of products and their use gets passed on.

With expert, innovative product development, tested and certified (to DIN EN ISO 9001:2008) production processes and fast, reliable and timely service, Hans Kaim is the market leader for pedestal supports made of recycled plastic.

### Our product range:





#### HANS KAIM GmbH

Schallfelder Weg 1 · 97516 Oberschwarzach · Germany tel.: + 49 9382 99840 · fax: + 49 9382 99841 e-mail: info@plattenfix.de · www.plattenfix.de

Methods of use 08/2015 Our verbal and written recommendations in respect of technical application that we provide based on our experience to assist the purchaser/user are in line with current theoretical and practical knowledge. Neither they nor any external calculations are binding or create any legal contractual relationship or any additional obligations arising from the purchase contract. They do not absolve purchasers/users from the need to check themselves that our products are suitable for their intended purpose.